

Business Central Tricks & What's New





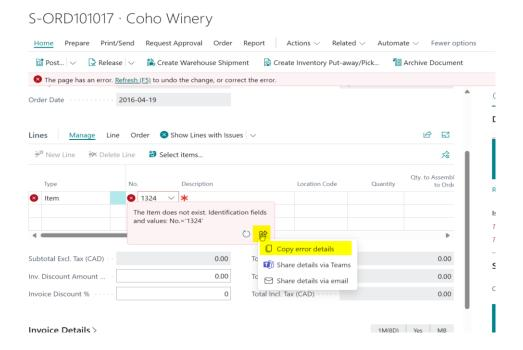
Overview

- Tips & Tricks
- What's New?
- 3rd Party Products
- Q & A

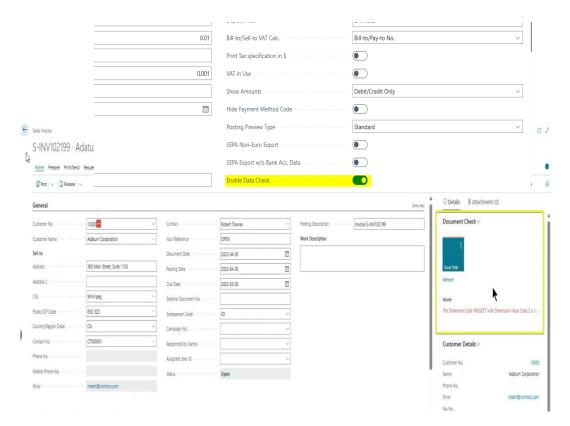




- Share Error Details
 - Hover over error and click on share button
 - Click on Copy Error Details
 - Paste where needed



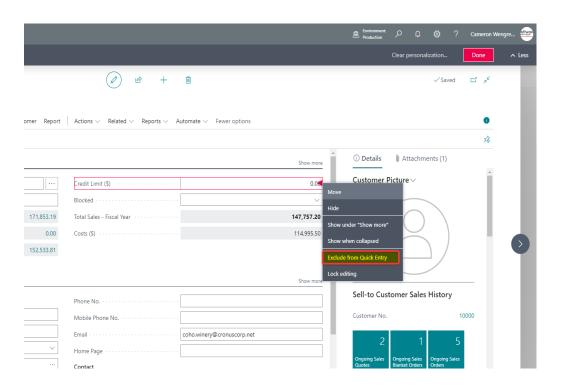
- Data Check:
 - General Ledger Setup → General → Show More



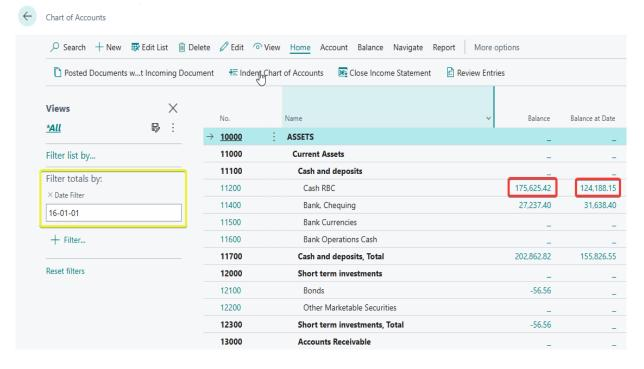




- Exclude from Quick Entry
 - Settings → Personalize



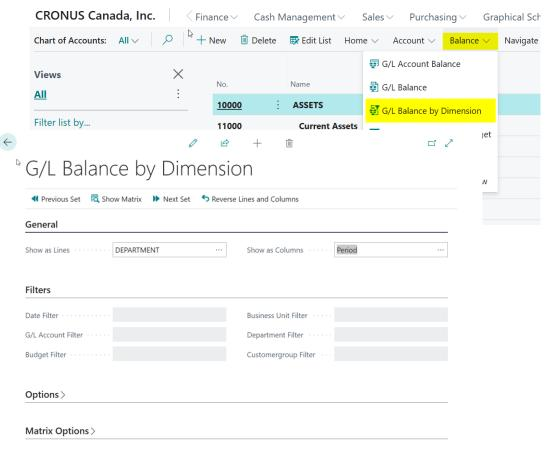
- Filtering Totals
 - Balance account's balance currently in the system
 - Balance at Date The GL account on the last date included in the Date Filter field
 - Can also filter by Dimension or Date Ranges
 - https://www.syvantis.com/blog/business-central-feature-spotlight-filter-totals-by-in-the-chart-of-



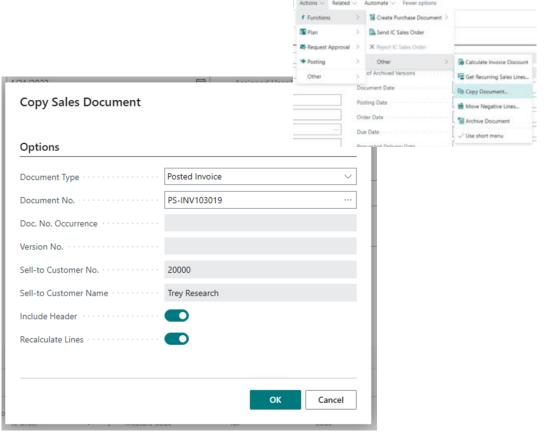




Balance Menu Options

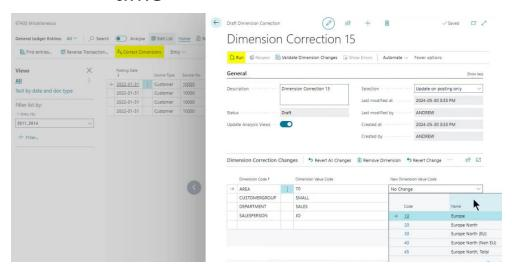


- Copy Documents
 - Must be turned on in batches
 - Copy Posted Journal Lines

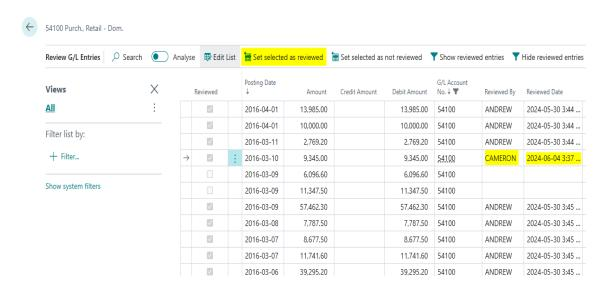




- Correct Dimensions
 - General Ledger Entry
 - Correct 1 at a time
 - Select Run
 - Can either run immediately or set a time



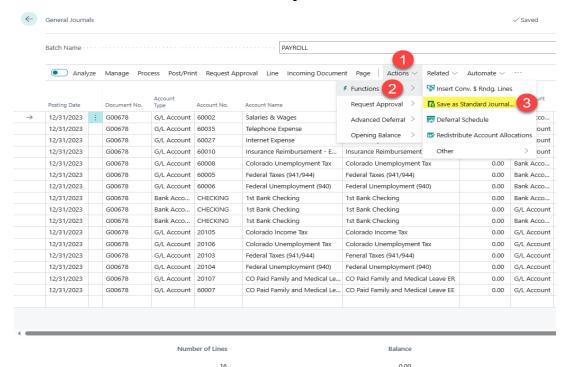
- GL Account Review Entries
 - G/L Account Card
 - None
 - Allow Review
 - Allow Review and Match Balance (used on accounts where there are Ins and Outs like Accruals



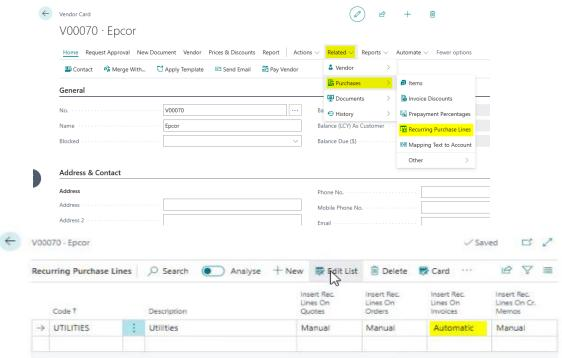




- Standard Journals
- Company specific so any user can use them
 - Setup predefined templates
 - Payroll, Bank Trx, Allocations, Monthend Adjustments



- Recurring Purchase and Sales Lines
 - Automates creation of purchase document w/ predefined lines
 - Used for frequently ordered goods, where the invoice always contains the same information



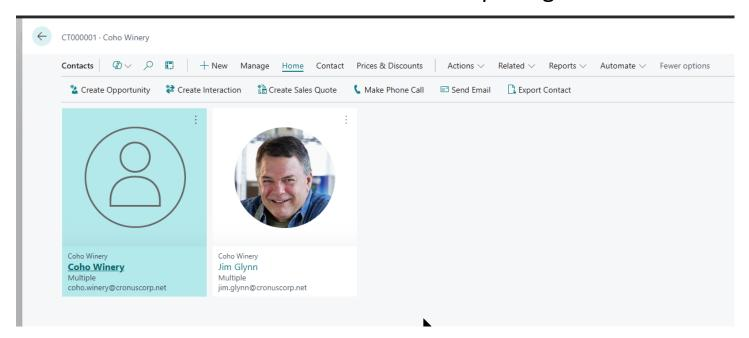




Contacts

- Maintain multiple contacts for vendors, customers or banks
- Maintain contacts for prospects –
 then create as a customer

- Attachments and notes
- Send emails and make phone calls
- Record comments
- Record interactions against opportunities or campaigns
- Set pricing and discounts







- Cash Flow Forecast
 - Setup forecasting for



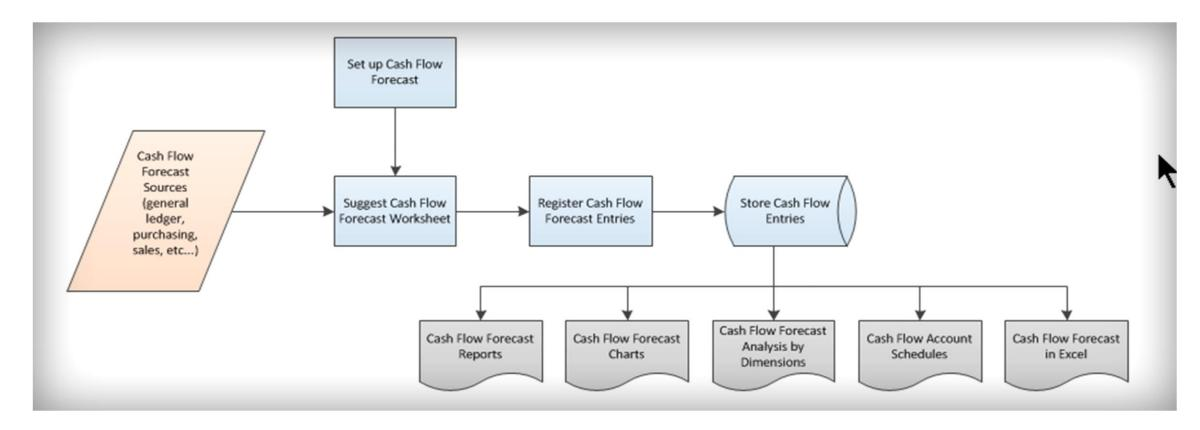
- Receivables
- Payables
- Liquid funds
- Manual expenses/revenues
- Sales/Purchase orders
- Fixed assets budgets/disposals
- Service orders
- •G/L budgets
- •Jobs
- Taxes





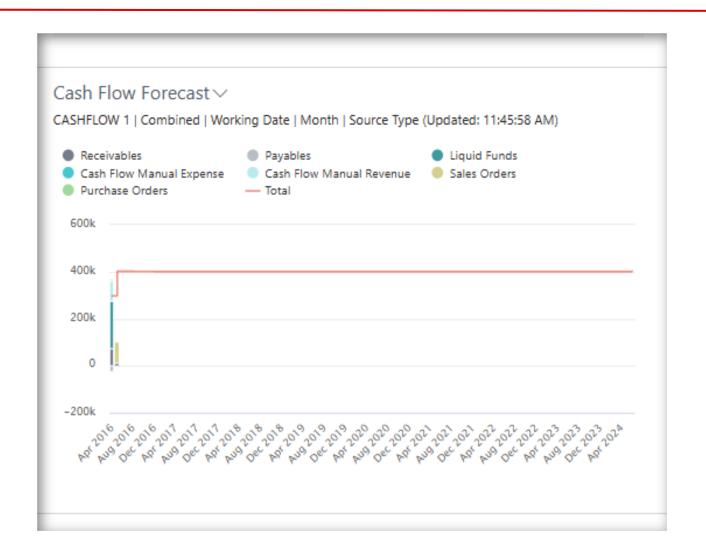
Cash Flow Forecast

- CF Statistics
- CF by period





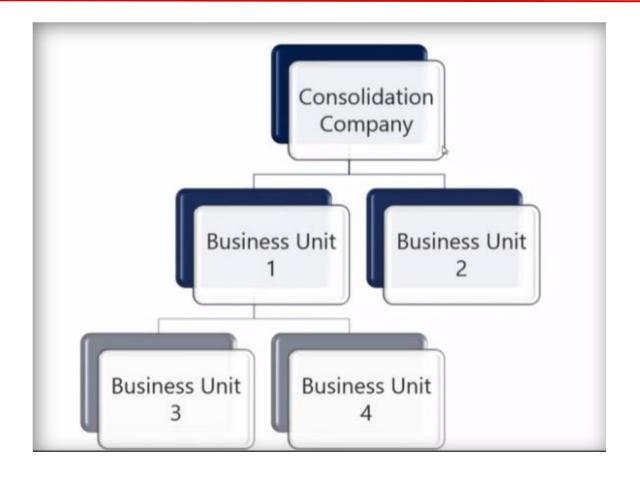








Consolidations







Consolidations

- Create consolidation company
- Consolidate by date range
- Include dimensions
- Map GL accounts between companies
- Set Closing and Average rates for companies in different currency
- Provides a consolidated GL which you can report from
- Entry of elimination entries in consolidated company



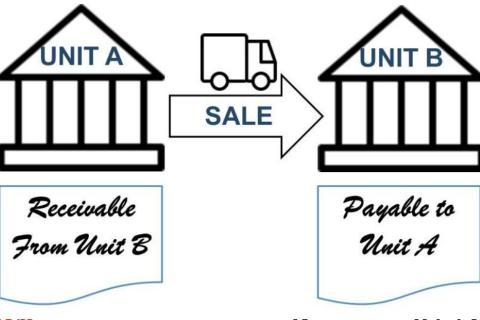


Intercompany

- Create relationship between companies using an intercompany customer and vendor
- Use Purchase Orders and Sales Orders (great for inventory transactions)
- Use Journal Entry

Enter transaction in source company and posting creates entries in destination

company

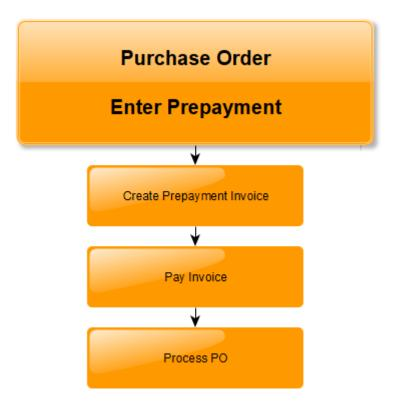






• PO Pre Payments

- Set % for entire PO or by line
- Create a prepayment invoice that you can pay
- System tracks prepayment against the PO
- Prepayment deducted from invoice match entry



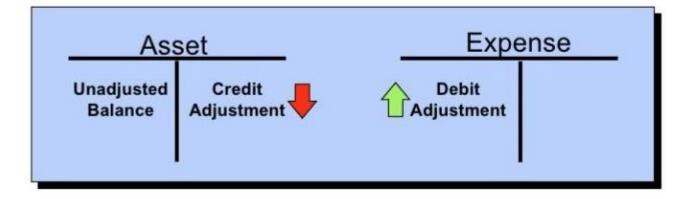




Deferral Codes

- Automatically defer expense or revenue across periods
- Define deferral account, % and calculation method
- User defined calculation allows for a custom deferral schedule to be created

Prepaid Expenses







What's New?

What's New?

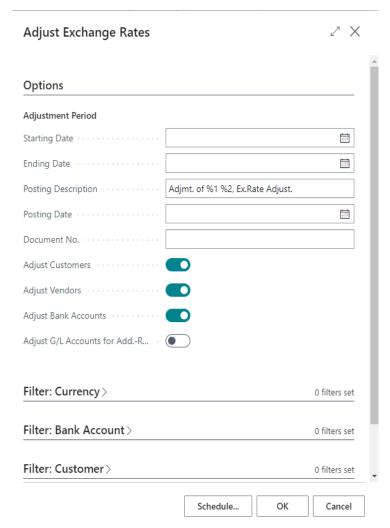
- Adjust exchange rates easily, replace the built-in batch job
- Assign salesperson to customer ship-to address
- Navigate easier between order, receipt, and invoice documents
- Sync documents and posting dates for sales and purchases
- Use different general ledger accounts for payables, receivables
- Use standard terminology for project management

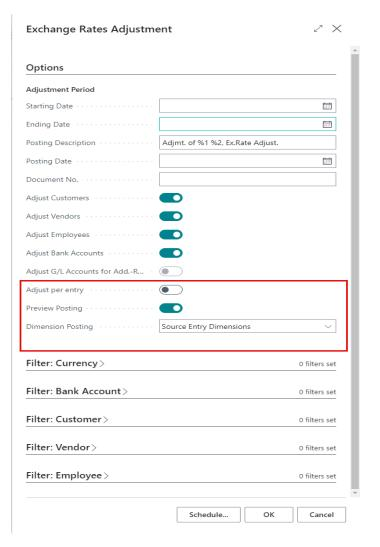




Adjusting Exchange Rates

- "Adjust per entry" option allows for a detailed posting vs summarized by currency
- You can now Preview before posting an Exchange Rate adjustment
- Dimension Posting
 - Source Entry Dimensions
 - No Dimensions
 - G/L Account Dimensions

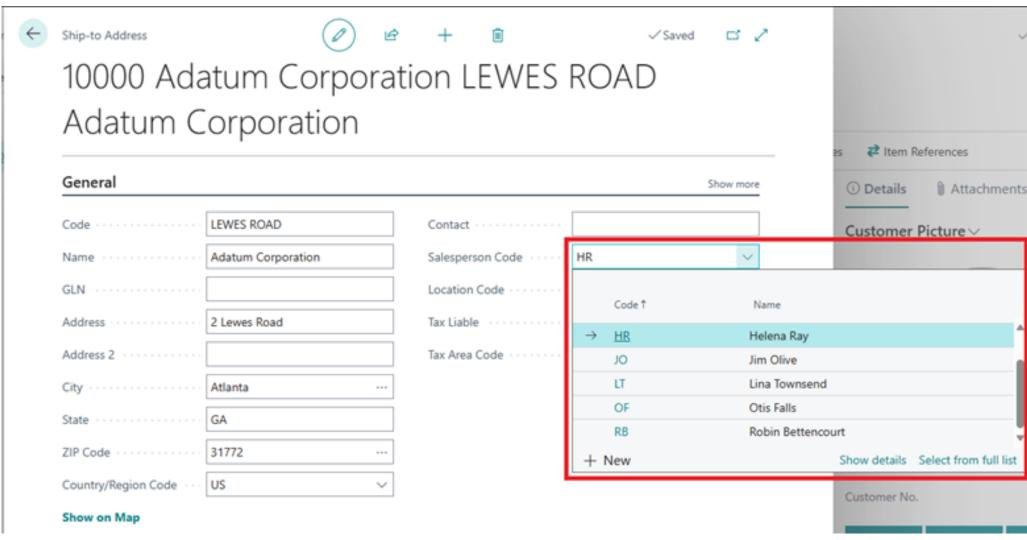








Assign salesperson to customer ship-to addresses







Navigate easier between documents

In this release, regardless of how you handle shipments and invoices, it's easy to switch between those documents.

- From sales order lines, you can drill down in the Qty. Shipped and Qty. Invoice fields.
- From purchase order lines, you can drill down in the Qty. Received and Qty. Invoiced fields.
- From sales return lines, you can drill in the **Return Qty. Received** and **Qty. Invoiced** fields.
- From purchase return lines, you can drill in the **Return Qty. Shipped** and **Qty. Invoiced** fields.

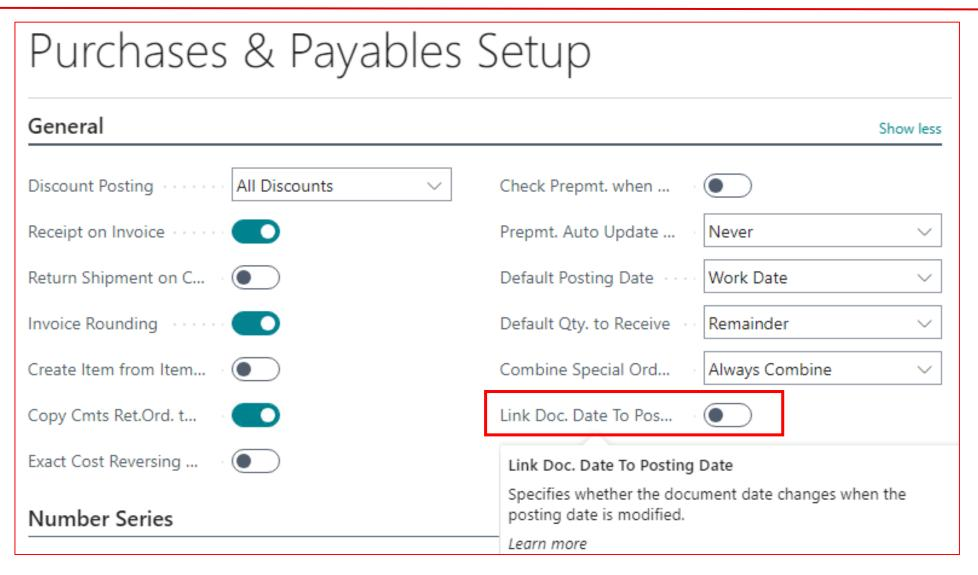
In addition to this, even Invoices and Credit Memos that were created indirectly are linked to the original order or return document.

Also, the Order No. field on posted sales and purchase invoices and the Pre-Assigned No. field on posted sales and purchase credit memos are populated if all lines are from the same order. This is true even if they're related to several shipments.





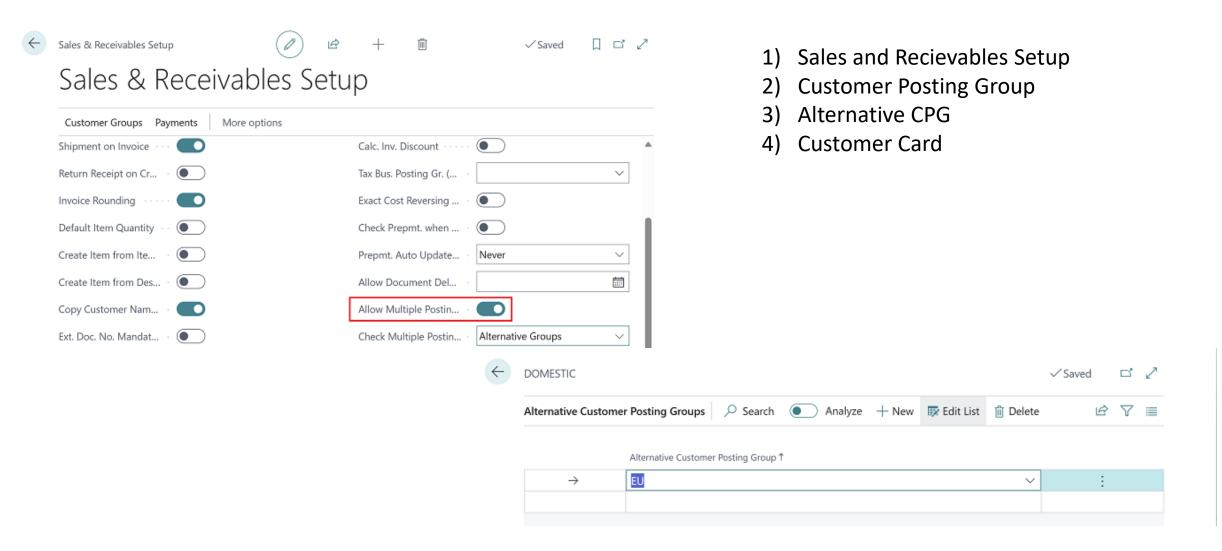
Sync document and posting dates for Sales and Purchases







Use different general ledger accounts for payables, receivables







3rd Party Products

- 3rd Party Products
 - ERP Connect
 - Shopify



Q & A

• Questions?

